

Ceramic Band Heaters





10610 CONTROL PLACE DALLAS, TEXAS 75238 MAIN: 214-340-7500 TOLL FREE: 800-687-2220 SALES@SWHC.COM SWHC.COM

CERAMIC BAND HEATERS Standard Ceramic Band Heater Specifications:

Our ceramic band heaters are computer designed and manufactured to your specifications. Only the highest quality materials are used for optimal performance. **Manufactured in the USA.**

Construction Materials

- High temperature oxidation resistant stainless steel sheath.
- Ceramic fiber thermal insulation keeps outer sheath cool and maximizes energy efficiency.
- Clamps are attached directly to the outer sheath providing maximum clamping force.
- Nickel/Chromium resistance wire evenly would for uniform heat distribution and reliable accuracy.
- High impact, high temperature ceramic "knuckles" encase the resistance wire for electrical protection and maximum heat transfer.


Physical Characteristics

- Maximum Operating Temperature 1400°F
- Maximum Voltage 480 Volts
- Maximum Amps
 25 Amps
- Wattage Tolerance +5%, -10%
- Maximum Recommended Watt Density 45 Watts Per Square Inch
- Minimum Diameter 3 inches
- Width Range 1"-12" in 1/2" increments

SOUTHWEST

HEATER & CONTROLS

Heater Thickness	Nominal Thickness	Insulation Thickness
 Heater Type 	7/16"Ultra Thin	3/16" Ultra Thin
Standard	5/8" Standard	1/4" Standard
 Insulation Max 	15/16" Max	1/2" Max





CERAMIC BAND HEATER CONFIGURATIONS

Southwest Heater and Controls offers a wide variety of custom options to design a ceramic band heater to your specifications. Common custom options include size, power connection types, clamping and closure types, electrical requirements, and more. Minimum order quantity for custom heaters is 1 piece.

Standard Style Configurations



Single Piece



Air Cooled



Two Piece



Partial Coverage




Two Piece ID Heat

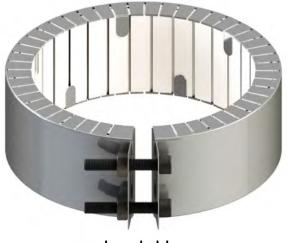
SWHC SOUTHWEST HEATER & CONTROLS 10610 CONTROL PLACE DALLAS, TEXAS 75238 MAIN: 214-340-7500 TOLL FREE: 800-687-2220

CERAMIC BAND HEATERS

Standard Clamping Options




Built in Strap with Barrel Nut Clamp



Lock Up Flange Clamp



Latch and Trunion Clamp




Spring Loaded Clamp



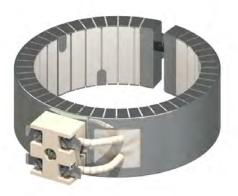
10610 CONTROL PLACE DALLAS, TEXAS 75238 MAIN: 214-340-7500 TOLL FREE: 800-687-2220 SALES@SWHC.COM SWHC.COM

CERAMIC BAND HEATERS


Standard Termination Options



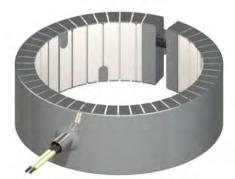
Post Terminals



Terminal Block



Fiberglass Inside SS Braid




Fiberglass with Spring Relief



Fiberglass Inside Flex Armor



Euro Plug In Box



Post Terminals In T Box



CERAMIC BAND HEATERS

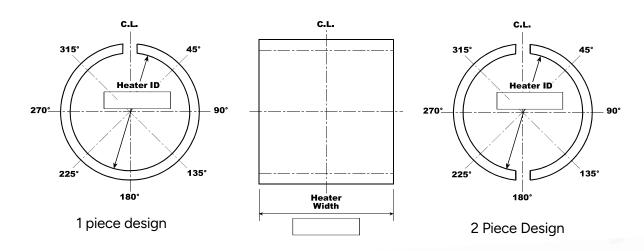
Ordering Guide for Ceramic Heater Bands

Ordering Specifications

- Configuration style
- Inner diameter and band width.
- Volts and watts
- Clamping option
- Termination option
- Terminal box required yes or no.
- Specify cut-out notches, holes and locations.
- Standard Gap or custom Gap width
- Insulation Thickness



Dimensions



From Standard to Custom Design







10610 CONTROL PLACE DALLAS, TEXAS 75238 MAIN: 214-340-7500 TOLL FREE: 800-687-2220 SALES@SWHC.COM SWHC.COM



Other Heater and Control Products

