GEFRAN

2500 HIGH PERFORMANCE CONTROLLER



Main characteristics

- Double configurable input for strain gauge / potentiometer / linear signal / TC / RTD
- Two auxiliary analog inputs
- Differential measurement
- High precision: 0.1 % f.s. ± 1 digit
- Automatic calibration for 6-wire strain gauge
- Transmitter power supply and strain gauge probe power supply
- PID controls with 8 sets of selectable parameters
- 4 configurable alarms, failsafe function up to 3 isolated analog outputs for control
- up to 3 isolated analog outputs for control and retransmission
- 4 digital inputs
- 4 relay outputs with configurable function
- expansion with 4 configurable digital inputs and/or outputs
- Serial communication interface:
 RS485/RS 232 MODBUS RTU protocol (optional)
- Profibus DP Slave (optional)
 Front panel with three 5-digit displays and
- two bar graphs

Main applicationsPressure controls on extrusion

- and injection press lines for plastics
- Differential pressure controlStrength control on textile,
- paper, plastic film production lines
- Tension control on winding stations
- Control process

PROFILE

Single-loop microprocessor controller, 96 x 96 (1/4 DIN) format, appropriate for processes with high variation speed. Thanks to its extended functions and configurable hardware and software, it provides high applicative flexibility in systems that control and monitor pressure, force, temperature, and differential pressure, and can acquire up to 4 variables. It has two main analog inputs, configurable for strain gauge / potentiometer / linear signal / TC / RTD (one of which is optional) and two auxiliary analog inputs for linear signals (for example, remote setpoint functions and line speed reference input).

Two isolated analog outputs (one of which is optional) are available for control. The operator interface, with IP54 protection level (IP65 with protective cover) is equipped with a 6-key soft-touch keyboard, triple 5-digit display (one of which is 2-color), and two bar graphs with configurable function.

Controls and commands can be sent from the front panel or via 4 digital inputs that can be assigned functions such as reset, calibration, man/auto, loc/rem, hold, raise/lower (motopotentiometer function), parameter set selection, setpoint selection.

The instrument has 4 configurable relay outputs as standard.

More extended configurations are available with the following options:

isolated analog output for retransmission of process, peak, remote set, deviation, alarm setpoint, differential values
 expansion with 4 I/O

- expansion with 4 //O

 communication interface Modbus RTU
 communication interface Profibus DP (slave)

CONTROLLER

Self-adapting PI control or double-action PID (heating/cooling), ratio controller, differential pressure controller, selftuning, continuous or one-shot autotuning, Auto/man, Loc/rem, setpoint gradient, power gradient, dynamic power limits. 8 sets of selectable PID parameters based on setpoint level / PV / deviation or from digital inputs.

ALARMS

4 completely configurable alarm setpoints. Selectable "failsafe" function.

MATH FUNCTIONS

The 2500 controller lets you define two distinct math relations between two analog inputs.

The results can be freely used as setpoints, alarm setpoints, control output, etc...

DIGITAL COMMUNICATION

The instrument offers an optional RS485 2/4 wire / RS232 serial interface with MODBUS RTU protocol for access to instrument parameters.

CONFIGURATION

The programming procedure is facilitated by the menu structure, with various configuration levels for quick and simple data search.

TECHNICAL DATA

OPERATOR INTERFACE Display: n. 3 Configurable from -19999 to 99999 with settable decimal point 5 digits, 2 colors (R/G) 13mm 5 digits (G) 10mm 5 digits (G) 10mm

Bargraph: n. 2 with 10/20 red LEDs Signal LEDs: n. 5 red Keys: n. 6

ANALOG INPUTS

Accuracy: 0,1% f.s. ±1 digit (0,2% for TC) Min. sampling time: 2 msec for main inputs 10msec for auxiliary inputs Resolution:

- without filter: 100000 steps@2msec
- with digital filter (selectable): 100000 steps@20msec 100000 steps@100msec (50Hz)

Custom linearization:

fixed intervals: 64 sections

- variable intervals: 32 section max.
- self-learning

INPUT 1, INPUT 2 main inputs

Strain-gauge: 350Ω Sensitivity 1,5...4mV/V Jumper power supply: 5/10Vdc 200mA **Potentiometer:** \geq 100 Ω , Ri > 10M Ω @ 2,5Vdc Linear DC: \pm 50mV... \pm 10V, Ri > 1M Ω 0/4...20mA, Ri = 50 Ω **TC** - Thermocouple J 0...1000°C / 32...1832°F K 0...1300°C / 32...2372°F R 0...1750°C / 32...3182°F S 0...1750°C / 32...3182°F T -200...400°C / -328...752°F custom -1999...9999 RTD 2/3-wires PT100 -200...850°C / -328...1562°F

int./ext. cold junction compensation

INPUT 3 (auxiliary) **Linear DC:** 0...10V, 0/4...20mA, Ri = 50Ω

INPUT 4 (auxiliary) **Linear DC:** 0...10V, 0/4...20mA, Ri = 50Ω

DIGITAL INPUTS 4 NPN/PNP inputs Optically isolated 1500V NPN (voltage-free contact) PNP 24Vdc max 5mA configurable type and function

DIGITAL EXPANSION I/O(OPT.)

4 PNP inputs and/or outputs Isolated external power supply 24Vdc, ±25% Input 24Vdc, 5mA PNP output in external power supply range, with short circuit protection via PTC, max. 100mA.

ANALOG OUTPUTS

3 isolated **outputs** 1500V0/4...20mA, max 500Ω or $\pm 10V$, min 500Ω resolution higher than 0,03%configurable type and function Control **OUT CO1** Control **OUT CO2** (optional) Retransmission **OUT W** (optional) *Not available with option of Profibus communication*

RELAY **O**UTPUTS

4 relay outputs NO/NC contact (internally selectable) $5A/250Vac \cos \varphi = 1$ configurable function OUT1, OU2 with terminal C in common OUT3, OU4 with terminal C in common

COMMUNICATION (OPT.)

Serial interface: RS485 2/4-wires / RS232 optically isolated *Protocol:* MODBUS RTU Profibus DP slave *Protocol:* Profibus DP VO (slave)

CONFIGURATION VIA PC

Configuration software for Gefran products: Instruments, Drives; Sensors, Automation.

Compatible with Windows 2000, XP, Vista. CD-ROM with selectable Italian/English language, with kit for PC-instrument serial port connection.

CONNECTIONS

screws

POWER SUPPLY

100...240Vac/dc ±10%, 20...27Vac/dc ±10%, 50/60Hz; 20VA max Protection via internal fuse, not replaceable by operator.

PROBE POWER SUPPLY

5/10Vdc - 200mA, 2,5Vdc for potentiometers

TRANSMITTER POWER SUPPLY 24Vdc ±5% - 100mA

WeiGнт 700g

DIMENSIONS 96x96x167mm

Accessories Front covers


standard Gefran (see catalog)

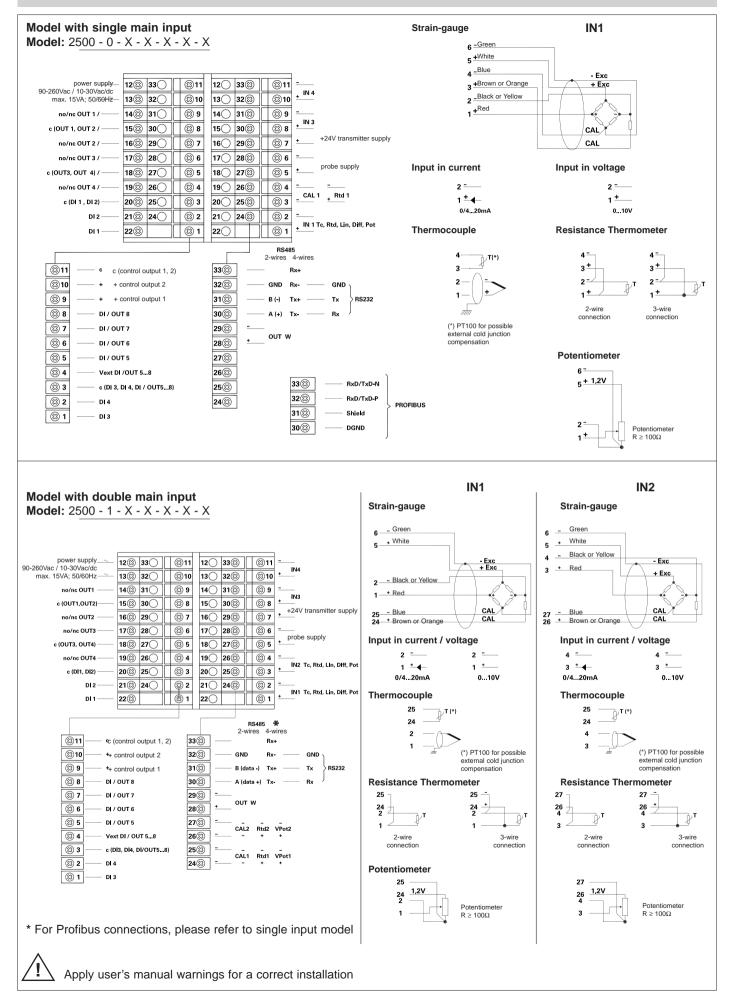
GF_eXpress Kit (GF_eXK-0-0-0) Software on CD-ROM, complete with RS232/TTL converter cables for PC and Geflex connection.

DESCRIPTION FACEPLATE

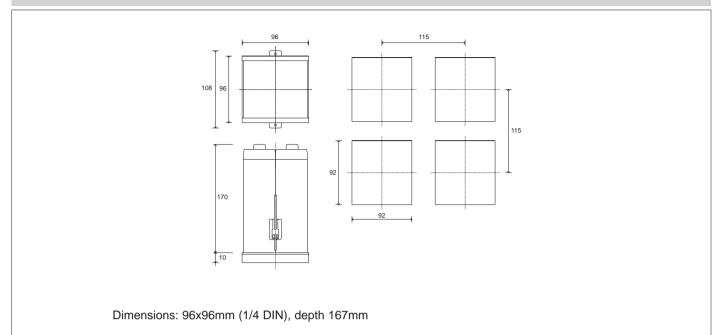
- A Process variable display, digit height 13 mm, 2-color (green/red)
- **B C** Data display, digit height 10 mm, green
- D Control output percentage indicator (red)
- E "FUNCTION" button
- F "LOWER" button
- G "RAISE" button
- H "MAN/AUTO" button
- I "CAL-RST" button
- L "PEAK" button
- M Alarm setpoint signals, MANR, REM, CAL, red LEDs
- N Deviation indicator, red LEDs

IP54 front panel protection (IP65 available)

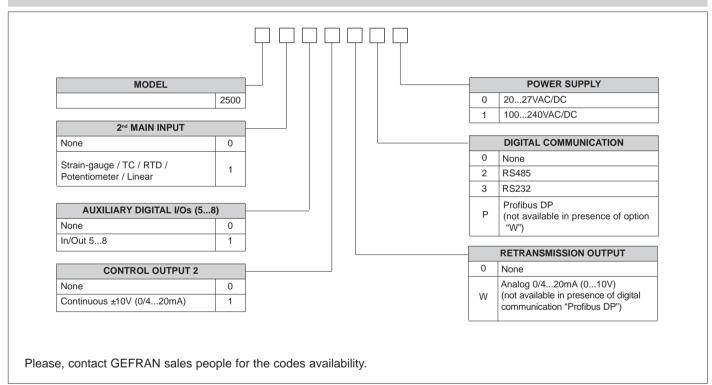




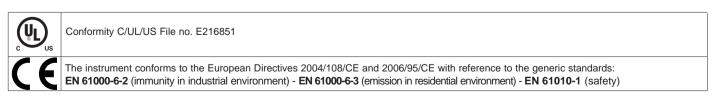
DIMENSIONS AND CUT OUT



ORDER CODE



GEFRAN spa reserves the right to make any kind of design or functional modification at any moment without prior notice.



SOUTHWEST HEATER AND CONTROLS

10610 Control Place, Dallas Texas 75238

Main# 214-340-7500

Toll Free#: 800-687-2220 EMAIL: sales@swhc.com WEB: www.swhc.com