# **GEFRAN**

# 800

# **CONTROLLER**

# Main applications

- Plastics extrusion lines and injection moulding machines
- Polymerisation plant for synthetic fibre production
- Climatic chambers and test benches
- Continuous ovens and drying unit ceramics and bricks
- Chemical and pharmaceutical industries
- Furnaces
- Food processing plant
- Painting machines
- Water treatment
- Siderurgy industry
- · Packaging machinery



#### Main features

- Universal input configurable from the faceplate
- Accuracy 0,2% f.s.
- Two control outputs: relay, logic or analogue with Heat/Cool function
- 3 configurable alarms
- · 2 retansmission analogue outputs
- 2 digital inputs with configurable function
- Auxiliary input for C.T. or remote setpoint
- Heater Break or shortcircuit probe alarm
- Self-tuning, Soft-start, Auto-tuning, Man/Auto, Bumpless, Setpoint, Locale/Remoto
- Function multiset, set ramp, timer

#### **GENERAL**

Microprocessor controller, format 48x48 (1/16 DIN) manufactured using SMT. The instrument provides a complete operator interface, protected by a Lexan membrane that ensures level IP65 faceplate protection.

It has 4 keys, two green LED displays, each with 4 digits, 4 red indicating LED's for the 4 logic or relay outputs, and a further 3 LED's that are programmable to indicate the various operational states of the instrument.

The main input for the process variable is universal and provides the possibility to connect many types of input sensor: thermocouple type J, K, R, S, T, B, E, N, Ni-Ni18Mo, L; resistance thermometer Pt100 3-wires; thermistor PTC; linear inputs 0-50mV, 10-50mV, 2-10V, 0-10V, 0-20mA, 4-20mA, and potentiometer, all with the possibility of custom linearisation that can be defined using the faceplate keys. It is possible to activate correction of the input using a linear function defined by way of two points on it.

The type of input is selected from the faceplate keys and no external shunts or adapter are required.

A second auxiliary isolated analogue input is available, which can also be configured for a linear input (0-10V, 2-10V, 0-20mA / 4-20mA), for remote

setpoint, potentiometer or current transformer. The auxiliary input function is completely configurable, including the possibility of a custom linearization. It is possible to configure the 2 available isolated digital inputs for selection of up to 4 local setpoints; start, stop and reset of internal timer; Auto/Man, Loc/Rem functions; alarms memory reset; input hold function.

The instrument can have up to 4 relay (3A/250V) or logic (12Vdc, 20mA) outputs and up to 2 isolated analogue outputs in voltage or current.

The function of each output is completely configurable by faceplate.

The available functions include: control output, alarm output, timer, digital input repetition, retransmission of process value, setpoints, deviation, alarm setpoint or value read from digital communication. A further isolated output (10 or 24Vdc, 30mA max.) is available for powering external transmitters or potentiometers. The serial communication interface RS485 (RS232C compatible) makes it possible to read or modify any parameter and to govern the instrument online (local/remote manual/automatic commutation, internal timer control, direct control of outputs).

Protocols available: MODBUS RTU and CENCAL (Gefran).

The optional serial communications can be Current Loop, RS232 or RS485, while the protocol can be selected between Gefran (Cencal) and Modbus.

Using these it is possible to write to any of the instrument parameters.

All the programming procedures of the instrument are facilitated by the grouping of the parameters in function blocks (CFG for the control parameters, Inp for the inputs, Out for the outputs, etc.) and by the possibility of selecting a simplified menu for entering the most frequently used parameters.

To simplify the configuration even further, a programming kit is available for PC, which includes a menu driven configuration program for Windows and the necessary cable to connect the instrument (see data sheet code WINSTRUM).

#### TECHNICAL DATA

#### **INPUTS**

Accuracy 0,2% f.s. ±1digit.
Acquisition of the input signal 120msec.
Decimal point position for linear groups can be set freely.

For inputs from TC , RTD, PTC a decimal figure in the maximum display field (-199,9...999,9).

## TC - Thermocouples

J (Fe-CuNi) 0...1000°C / 32...1832°F K (NiCr-Ni) 0...1300°C / 32...2372°F R (Pt13Rh-Pt) 0...1750°C / 32...3182°F S (Pt10Rh-Pt) 0...1750°C / 32...3182°F T (Cu-CuNi) -200...400°C / -328...752°F B (Pt30Rh-Pt6Rh) 44...1800°C / 111...3272°F E (NiCr-CuNi) -100...750°C / -148...1382°F N (NiCrSi-NiSi) 0...1300°C / 32...2372°F (Ni-Ni18Mo) 0...1100°C / 32...2012°F L-GOST (NiCr-CuNi) 0...600°C / 32...1112°F Custom -1999...9999

#### RTD 3-wires

Pt100 -200...850°C / -328...1562°F JPt100 (JIS C 1609/81) -200...600°C / -328...1112°F Custom -1999...9999

#### PTC

(alternative to RTD) -55...120°C / -67...248°F Custom -1999...9999

#### DC - Linear

0...50mV; 10...50mV; 0...20mA 4...20mA; 0...10V; 2...10V Custom linearisation with 32 segment

#### Auxiliary input

insulation 1500V For remote setpoint: (0...10V, 2...10V, Ri=1M $\Omega$ ) (0...20mA, 4...20mA, Ri=5 $\Omega$ ) potentiometer > 500 $\Omega$  For current transformer: CT 50mAac, 50/60Hz, Ri=1,5 $\Omega$ 

#### Logic inputs

Insulation 1500V NPN 24V/4,5mA (PNP 24V/3,6mA) Configurable function: Man/Auto, Loc/Rem, Alarms Reset,Hold, Setpoint selection.

#### **O**UTPUTS

Outputs fully configurable for: single alarm, "OR" or "AND" of multiple alarms, logic input repetition.

#### Relay

With rating: 5A/250V, cosφ=1 (order code R)

#### Logic

11Vdc, Rout=220Ω.=(20mA, max.6V) (order code D)

### Analog retransmission

isolated 1500V

- Up to 2 analogue outputs for control or retransmission (input signal, setpoint, auxiliary input, alarm setpoint).
- Scale range selectable from keyboard.
- Configurable output 0...10Vdc; 0...20/4...20mA
- Resolution 4000 steps

#### SERIAL LINE

Optoisolated 4-wires

Passive Current Loop configurable (1200 baud) interface, RS232 and RS422/485 (1200, 2400, 4800, 9600, 19200baud). Protocol: GEFRAN CENCAL or MODBUS

#### POWER SUPPLY

Standard: 100 to 240Vac/dc ±10% on request: 20 to 27Vac/dc ±10% 50/60Hz; 12VAmax.

Protection by internal fuse not serviceable by the user

### **Transmitter Supply**

isolated 1500V

10/24Vdc max. 30mA short circuit protection

#### **AMBIENT CONDITION**

Working temperature range: 0...50°C Storage temperature range: -20...70°C Humidity: 20...85%Ur non condensing

#### Control

Cooling setpoint relative to Heating setpoint

On/Off, P, PD, PID for heating and cooling with configurable parameters.

- Proportional band 0,0...999,9% f.s.
- Integral time 0,0...999,9 min
- Derivative time 0,0...99,99 min
- Max and Min control output power limitation: 0,0...100,0%
- Manual Reset -999...999 digit
- Power Reset -100,0...100,0%
- Cycle time 0...200sec
- Soft-start 0,0...500,0 min

#### **Alarms**


- Up to 3 alarms, settable as absolute, deviation or symmetrical deviation alarm with respect to the control setpoint with configurable function (High or Low).
- The alarm point may be set anywhere within the configured scale.
- Heater Break Alarm
- Loop Break Alarm
- Alarm Hysteresis configurable
- Alarms can be assigned to main input, auxiliary input or control SP.

#### **W**EIGHT

210g in complete version

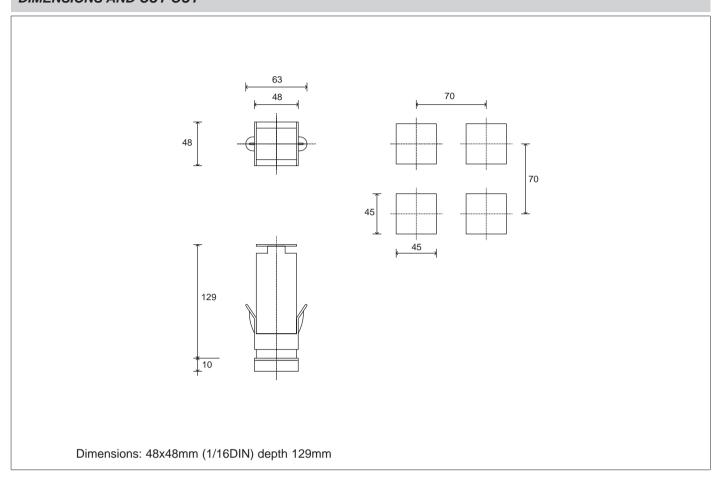
# **FACEPLATE DESCRIPTION**

- A Indication of process variable (PV), green digits h. 10mm
- **B** Indication of the set point (SV) green digits h. 7mm
- C "Function" key
- D "Lower" key
- E "Raise" key
- F Auto/Man selection
- G Function indication, red led
- H Indication of active outputs, red led

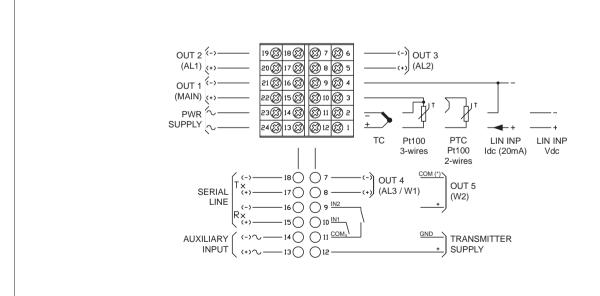


IP65 faceplate protection

# **DIMENSIONS AND CUT OUT**



# **CONNECTION DIAGRAM**




(\*) COM is on terminal 7 for output OUT4, continuous-type (W1). COM is on terminal 11 for output OUT4, relay- or logic-type



Apply users' manual warnings for a correct installation

## **ORDER CODE**



GEFRAN spa reserves the right to make any kind of design or functional modification at any moment without prior notice.

