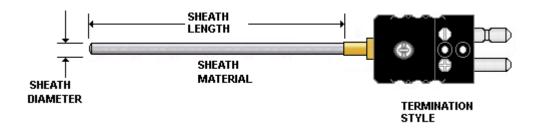
## Style TM1

### Rigid mineral insulated thermocouple



## Ordering Information Part Number

# TM1 Calibration Sheath Diameter Sheath (whole In.) Sheath (fractional In.) TM1 Sheath Length (fractional In.) TM1 Sheath (fracti

#### Optional

9	10	Insertion	Insertion
Special	Attached	Length	Length
Features	Fitting	(whole in.)	(Frac.in.)

2	Calibration
J	Type J
K	Туре К
Т	Туре Т
E	Type E
w	Type J (special limits)
X	Type K (special limits)
Υ	Type T (special limits)
z	Type E (special limits)

) ( - ( - p
l
Sheath Diameter
.032" (0.8mm)
.040" (1mm)
.059" (1.5mm)
.062" (1.57mm) (1/16")
.079" (2mm)
.092" (2.3mm)
.118" (3mm)
.125" (3.2mm) (1/8")
.188" (4.6mm) (3/16")
.250" (6.4mm) (1/4")

4	Sheath Material
F	304 SS
н	316 SS
М	INCONEL (600)
N	446 SS
Р	310 SS
Q	Hastelloy X
R	Pyrosil D

Sheath Length

Specify in Inches

Over 360" contact factory

001"-360"

6	Sheath Length (fractional in.)
Α	0
В	1/8"
С	1/4"
D	3/8"
E	1/2"
F	5/8"
G	3/4"
н	7/8"

7	Junction
G	Grounded (Single)
U	Ungrounded (Single)
E	Exposed (Single)
R	Exposed & Recessed (Single)
w	Grounded (Dual )
х	Ungrounded & Isolated (Dual)
Υ	Ungrounded Common (Dual)
z	Exposed & Isolated (Dual)
Note	Ungrounded & Isolated (option "X") only available in .188"OD & larger
	The second secon

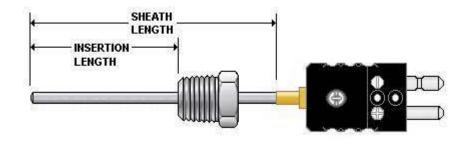
_	8	Termination style	
	С	Standard male plug (400°F)	
	D	High temp male Plug (660°F)	
	E	Max temp male Plug (800°F)	
	F	Ceramic male plug (1200°F)	
	G	Solid pin plug (400°F)	
	н	Standard female jack (400°F)	
	J	Miniature male plug (400°F)	
	K	Miniature female jack (400°F)	
]	N	Standard 3 pin plug w/ ground wire (400°F)	
	Р	Dual molded male plug (400°F)	
	Z	Dual molded female jack (400°F)	
	R	High temp female jack (660°F)	
	s	Max temp female jack (800°F)	
	Т	Ceramic female jack (1200°F)	

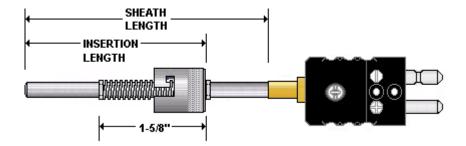
9	Special features (optional)
Note	See next page
10	Attached Fitting (optional)
Note	See next page
<b>⊕</b>	
111	Insertion length (whole in.)
Note	See next page
(12)	Insertion Length (frac.in.)
•	

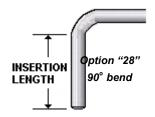
attached fittings & special features (Fields 9,10,11 & 12)

Main# 214-340-7500 Toll Free#: 800-687-2220 EMAIL: sales@swhc.com WEB: www.swhc.com

#### **SPECIAL FEATURES AND OPTIONS Page**










Option "24" Fluoropolymer covered probe



#### Ordering Information Part Number

Special Features	Attached Fitting	Insertion Length (whole in.)	Insertion Length (Frac.in.)

Option "F16"	
Adjustable bayonet cap	fitting

Continue part number from
previous page

9	Special features (Optional)
Note	Leave blank for no special features
04	Flat tip probe
05	Drill point tip
09	Mating connector
18	Moisture protection boot on connector
24	Fluoropolymer covered probe
25	Free spinning fitting (held on probe by a crimp ring)
26	Connector mounted with tube adapter
28	90 degree bend
30	45 Degree bend
39	Two connectors mounted with tube adapter

10	Attached Fitting type (optional)	
Note	Leave blank for no attached fitting	
F01	1/8"npt single thread	
F02	1/4"npt single thread	
F03	3/8"npt single thread	
F04	1/2"npt single thread	
F05	3/4"npt single thread	
F06	1/2"npt x 1/2"npt double thread	
F07	1/2"npt double thread Spring loaded	
F08	1/2"npt x 1/2"npt double thread Spring loaded w/oil seal	
F09	1/2"npt x 3/4"npt double thread	
F10	3/4"npt x 3/4"npt double thread	
F11	Fixed 7/16"ID bayonet cap assembly (on probe) (1/8"OD, 3mmOD & 3/16"OD)	
F15	1"npt single thread	
F16	Adjustable 7/16"ID bayonet cap fitting (1/8"OD & 3mm OD)	
F17	Adjustable 12.5mm ID double slot bayonet cap fitting (1/8"OD & 3mm OD)	
F18	1/8"npt compression fitting (Brass)	
F19	1/8"npt compression fitting (Stainless steel)	
F20	1/4"npt compression fitting (Brass)	
F21	1/4"npt compression fitting (Stainless steel)	
F22	1/2"npt compression fitting (Brass)	
F23	1/2"npt compression fitting (Stainless steel)	
F28	1" circular mounting flange	
Note	For other fittings not shown contact factory	

111	Insertion Length (in.) (optional)
001"-144"	Specify in Inches
Note	See pg. 61 for attached fitting illustrations

12	Insertion Length (fractional in.)
A	0
В	1/8"
С	1/4"
D	3/8"
E	1/2"
F	5/8"
G	3/4"
н	7/8"

#### **SOUTHWEST HEATER AND CONTROLS**

Main# 214-340-7500 Toll Free#: 800-687-2220 EMAIL: sales@swhc.com WEB: www.swhc.com